



SAFETY

INTEGRATED SAFETY SYSTEM SOLUTION

EN



CONTENT	PAGE
Integrated Safety System	3
Software	4
Hardware	6
Safety Functions in the Drive	8
Motors & Gears	10


INTEGRATED SAFETY SYSTEM

KEB's system solutions span from control through automation to mechanical interface. Parallel to the certified software tool KEB offers a complete portfolio of powerful hardware for the machine and plant automation.

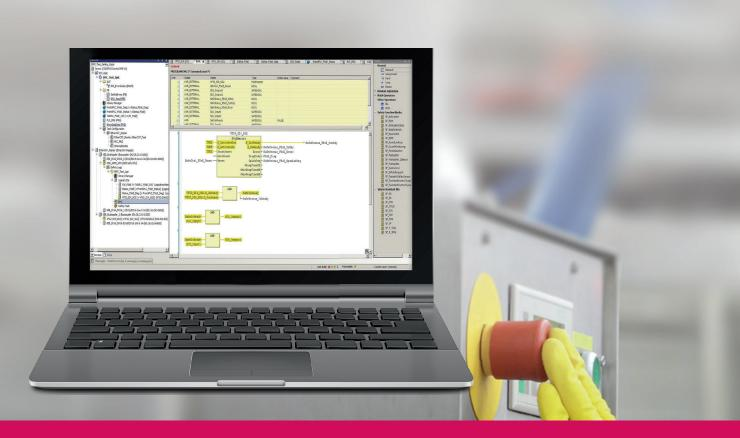
Integrated into the EtherCAT-based control and remote I/O system, the Safety PLC and the Safety I/O module take over all safety relevant tasks of the control level.

The safety-oriented Safety over EtherCAT communication (FSoE) creates a flexible interface in the drive level where modular safety solutions provide various safety functions.

Synchronous/asynchronous motors and gear motors described as FS = "Safety Ready" are fitted with encoder feedbacks for safety tasks.



SOFTWARE



SINGLE POINT OF **ENGINEERING**





DEVELOPMENT ENVIRONMENT (IDE)

With COMBIVIS studio 6 safety machine designers can meet compliance with IEC 61508 SIL3 and ISO/EN 13849 PL e for their safety PLC application. COMBIVIS studio 6 safety uses a TÜV certified CODESYS plug-in which is fully integrated in COMBIVIS studio 6 development environment. This means the machine and safety program can be developed in one unified software platform. The safety controller programs as a sub-node of the main machine controller and the application, tasks, global variable lists, POEs and logic I/Os are also integrated.

SAFE PROJECT MANAGEMENT

COMBIVIS studio 6 safety also offers additional functionality for managing the project. This includes change tracking, safe signal flow, safe versioning (pinning), and the separation of safe mode and debug mode.

PROGRAMMING OF SAFETY APPLICATIONS

The safety controller is programmed based of a Function Block Diagram (FBD) via Safety Editor in IEC 61131-3. The FBD Safety Editor contains certified safe modules according to PLCopen Safety. The safety modules facilitate the programming of common machine elements like for example e-stop circuits, light curtains, and two-handed control.

This reduces the time required for the development, verification and acceptance of the safety application for the user.

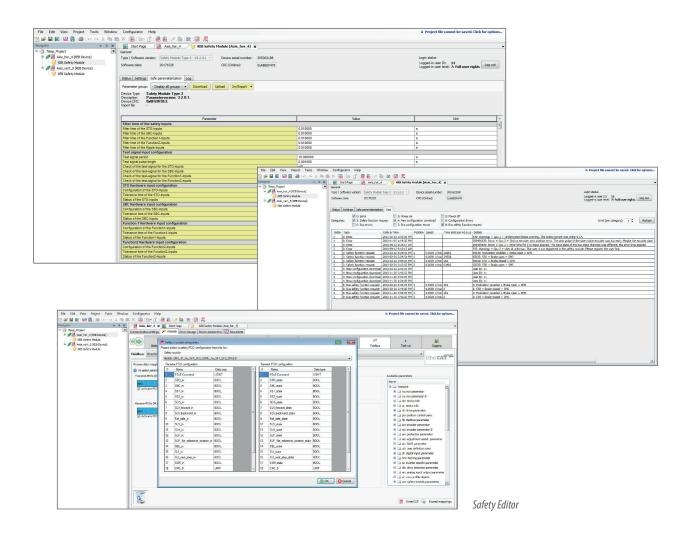


CONFIGURATION OF INTEGRATED SAFETY ON THE DRIVES

The configuration of the KEB Safety Drives is done with the certified Safety Editor, which is integrated in the KEB parameterization environment COMBIVIS 6. This is where the safety functionality and limits can be configured. These safety-related settings can be saved and downloaded to other drives via COMBIVIS or via the controller.

Current parameters and the error history can be used for system diagnosis. The export function makes it easy to create the required documentation.

COMBIVIS 6 is available free of charge for every user.





HIGHLIGHTS

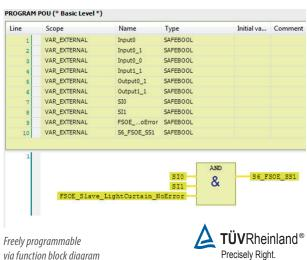
- User administration
- Creation and adaptation of the configuration
- Diagnosis
- Data backup

- · Documentation of the settings
- Change history
- Creating the MDP file for Safety over EtherCAT

HARDWARE

SAFETY PLC & I/O

The freely programmable Safety PLC and the Safety I/O modules form an innovative safety solution. Communication takes place via the existing EtherCAT bus with the certified Safety over EtherCAT (FSoE) safety protocol. Any FSoE slaves can be addressed via the Safety PLC (FSoE master).







Safety PLC

Safety I/O

via function block diagram



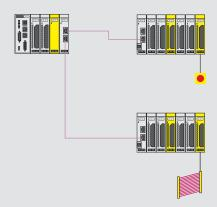


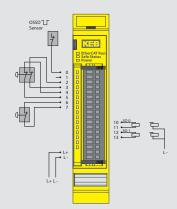
Ether CAT.





Ether CAT.





HIGHLIGHTS Safety PLC

- Safety over EtherCAT Master
- Free programmable Safety PLC
- IEC 61508 SIL3 and EN ISO 13849-1 CAT.4/PL e
- Cross communication between PLC and Safety PLC on common bus

Safety I/O

- Safety over EtherCAT Slave
- Safe I/O module with safe inputs and outputs
- IEC 61508 SIL3 and EN ISO 13849-1 CAT.3/PL e
- Four safe inputs (with dedicated test pulse outputs)
- Two safe outputs (max = 2 Amps)



FUNCTIONAL SAFETY (FS) DRIVES

The sixth generation of KEB drives offers scalable safety functions directly in the drive controller. The device variants are Compact, Application and Profor the COMBIVERT F6 and S6 enabling selectable functions according to the requirements.

COMPACT

In the Compact device variant, Safe-Torque-Off (STO) is integrated as the basic function.

APPLICATION

The Application device variant is available for speed and position-dependent safety functions with encoders. Flexible adaptation of the safety functions and limit values is possible via digital I/Os and/or Safety over EtherCAT (FSoE).

PRO

The Pro device variant offers possibilities for implementation in the area of encoderless safety. For example, safe solutions can be implemented in applications where encoder mounting is not possible. This also results in a reduction in costs. Here, too, the safety functions and limit values can be flexibly adapted via digital I/Os and/or Safety over EtherCAT (FSoE).



Drive controllers COMBIVERT F6 and S6 provide integrated safety functions







HIGHLIGHTS

- Scalable safety concept up to PL e (ISO 13849-1) and SIL3 (IEC 61508 and IEC 62061)
- Advanced safe motion functions according to IEC 61800-5-2
- Safety over EtherCAT (FSoE) Slave Option
- OSSD outputs (detection of wire breakage, shorts, etc.)
- Safe parameterization through COMBIVIS 6
- Safe speed measurement without encoder
- Dual channel ripple interface for cascading safety chain
- Up to 8 different configurations stored

SAFETY FUNCTIONS IN THE DRIVE

BASIS FOR SAFETY

COMPACT

In the Compact version, the COMBIVERT F6 and S6 drive controllers are equipped with Safe-Torque-Off (STO).

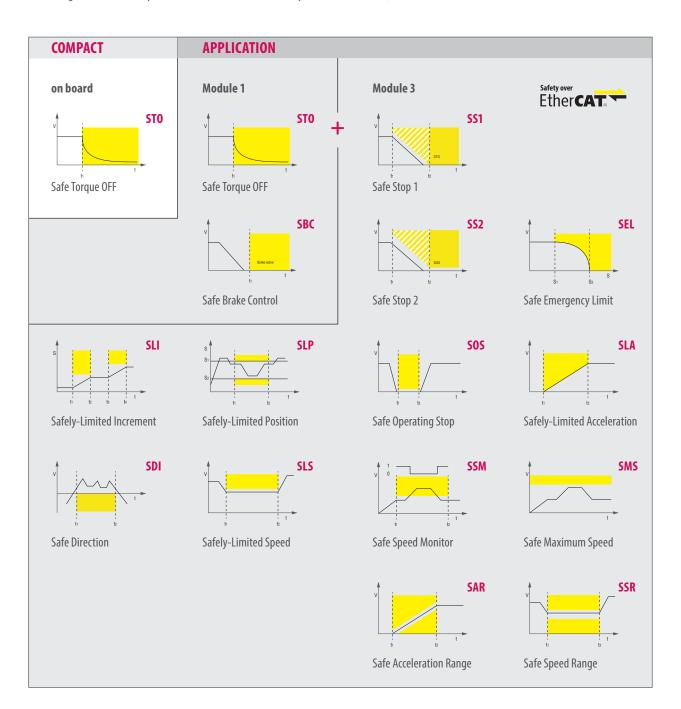
SAFETY FUNCTIONS WITH SPEED AND POSITION MONITORING

APPLICATION

The device variant Application is available in two versions. In addition to STO, Module 1 adds safe brake control (SBC) which provides a safe 24 V supply for the brakes.

Module 3 offers safe motion functionality according to IEC 61800-5-2 through speed and position detection using encoders.

The error reaction time is shortened and costs are reduced by reducing the number of separate protective devices. Module 3 also offers the option of controlling all available safety functions and limit values via Safety over EtherCAT (FSoE).





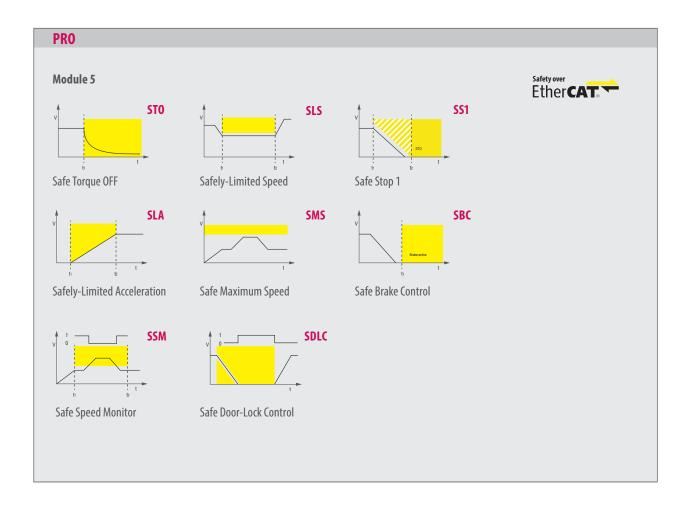
SENSORLESS SAFETY FUNCTIONS

PRO

The Pro device variant of the COMBIVERT F6 and S6 drive controllers offers advanced safety functions without having to use a safety encoder. The device determines the safe velocity parameters from the pulse width modulation (PWM) of the motor supply.

In addition to STO, Module 5 is equipped with a safe brake control (SBC), which provides a safe 24 V supply for braking operation as well as a monitoring of the switching status of the brake via microswitch evaluation.

Module 5 also offers the option of controlling all available safety functions via Safety over EtherCAT (FSoE).





WHY USE DRIVE-BASED SAFETY (SAFE MOTION)?

- Less wiring remove contactors and other traditional safety components
- Fast reaction direct handling inside the drive
- Easy to operate up to 8 different safety setups per function
- Cost savings compared to traditional safety solution

MOTORS & GEARS

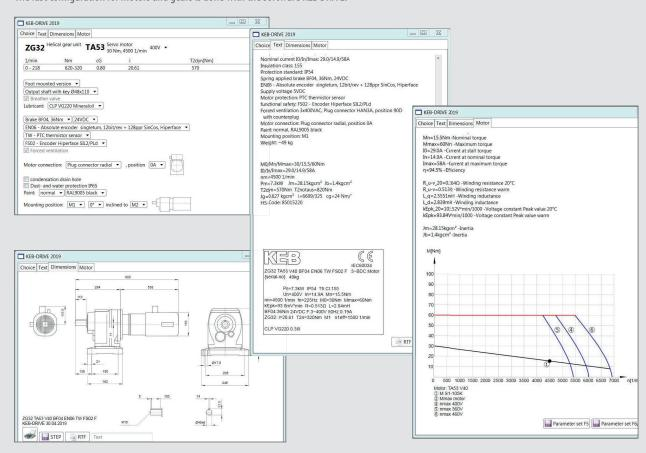
THREE-PHASE ASYNCHRONOUS MOTORS





KEB DRIVE

The fast configuration for motors and gears is done with the software KEB DRIVE.



SERVOMOTORS





SPRING-APPLIED BRAKES

- Holding brakes from 0.3 Nm ... 1,500 Nm
- Options such as protection class IP 65
- Double brake design possible for theatres, elevators and lifts
- Optional microswitch to increase the diagnostic coverage level



COMBISTOP for servomotors



COMBISTOP for three-phase motors



HIGHLIGHTS

Servomotors DL3 & TA series

- Powerful, compact design, up to 82Nm nominal torque
- Option with KEB spring-applied brake
- Quick connect power and feedback connectors
- Safe encoder option: Hiperface, Resolver

Gear motors

- Induction or servo motor (up to 45kW)
- Spring-applied brake option with micro switch
- SIL2 and SIL3 encoder



KEB'S COUNTRY ORGANISATIONS

Austria | KEB Automation GmbH

E-Mail: info@keb.at Web: keb-automation.com

Benelux | KEB Automation KG

E-Mail: info.benelux@keb.de Web: keb-automation.com

Canada | KEB Canada

E-Mail: sales@keb-automation.ca Web: keb-automation.ca

Czech Republic | KEB Automation s.r.o.

E-Mail: info@keb.cz Web: keb-automation.com

France | Société Française KEB SASU

E-Mail: info@keb.fr Web: keb-automation.com

Germany | Geared Motors

KEB Antriebstechnik GmbH

E-Mail: info@keb-drive.de Web: keb-automation.com

Germany | Headquarters

KEB Automation KG

E-Mail: info@keb.de Web: keb-automation.com

Italy | KEB Italia S.r.l. Unipersonale

E-Mail: info@keb.it Web: https://blog.keb.it

Japan | KEB Japan Ltd.

E-Mail: info@keb.jp Web: keb.jp

P. R. China KEB Power Transmission Technology (Shanghai) Co. Ltd.

E-Mail: info@keb.cn Web: keb.cn

Poland | KEB Automation KG

E-Mail: roman.trinczek@keb.de Web: keb-automation.com

Republic of Korea | KEB Automation KG

E-Mail: vb.korea@keb.de Web: keb-automation.com

Spain | KEB Automation KG

E-Mail: vb.espana@keb.de Web: keb-automation.com

Switzerland | KEB Automation AG

E-Mail: info@keb.ch Web: keb-automation.com

United Kingdom | KEB (UK) Ltd.

E-Mail: info@keb.co.uk Web: keb-automation.com

United States KEB America, Inc.

E-Mail: info@kebamerica.com Web: kebamerica.com

The information provided in this brochure contains merely general descriptions or characteristics of performance which in case of actual application do not always apply as described or which may change as a result of further development of the products. An obligation to provide the respective characteristics shall only exist if expressly agreed in the terms of contract. We reserve the right to make technical changes.

© KEB 00000005SAF 02.2019



THE COMPLETE WORLDWIDE KEB PARTNER NETWORK



keb-automation.com